

# Magnetic Hermetic Series

Micro annular gear pump mzr<sup>®</sup>-4661

Compact hermetic pump for continuous dosage



- Hermetic pump design pump without shaft seal
- Magnetic drive inner magnet system driven by rotating magnetic field
- Integrated controller supply voltage 24 V DC, speed control by analog input 0 – 10 V
- Compact dimensions diameter 22 mm, length 69 mm
- Long service life wear-resistant, ultra-hard materials

The micro annular gear pump mzr-4661 is suitable for handling crystallizing, oxygen or moisture sensitive liquids, because the pump has no shaft seal. This functionality is made possible thanks to a liquid-separating cup surrounding the magnetic drive. The compact dimension of this

# Applications

- Fuel cells
- Dosing of AdBlue
- Biotechnology
- Marine technology
- Metering of liquefied gases
- Aerospace industry
- Mobile analytics

magnetic hermetic pump is achieved by a completely new product design and optimal matching with an integrated speed controller. With a diameter of 22 mm and 69 mm in length, the pump weighs 115 g. The pump handles flow rates from 4.8 to 72 ml/min with a high precision

and low pulsation. The pump is suitable for applications where an avoidance of leakage and a long service life as well as low energy consumption are important requirements. The pump is supplied with a terminal box for speed control and LED status indicator.

# Technical data

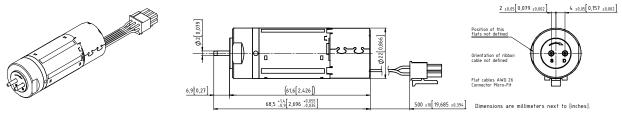
Flow rate	4.8 – 72 ml/min
Displacement volume	12 µl
Max. system pressure	6 bar (87psi) (inlet pressure + differential pressure)
Differential pressure range	0 – 5 bar (72 psi)
Liquid temperature range	-15 +60 °C
Viscosity range	0.3 – 50 mPas
Pulsation	6 %
Velocity range	400 – 6000 rpm
Fluid connection	slip fittings with outside diameter 2 mm optional: manifold assembly M2.1
Wetted parts	stainless steel 316L, 318LN, ceramics, tungsten carbide Ni-based, epoxy resin; static seals: FPM, optional: EPDM, FFPM
Motor	canned BLDC-motor, 24 V DC, 8.9 W
Controller	integrated speed controller
Interface	0 – 10 V
Electrical connection	6-pole connector, Micro-Fit
Dimensions	diameter 22 mm, length 69 mm
Weight	approx. 115 g (manifold assembly approx. 145 g)

Even if single parameters are within the indicated performance range of technical data, certain parameter combinations may not be achievable. Single parameters may exceed their indicated performance range under adequate circumstances. For detailed evaluation please contact HNP Mikrosysteme. Actual performance may vary. Specifications are subject to change without notice.

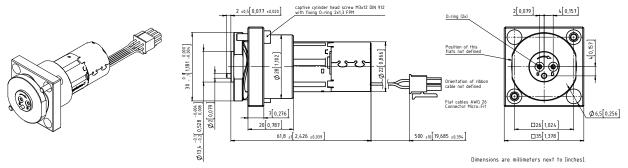
#### **Contact** HNP Mikrosysteme GmbH Bleicherufer 25 · D-19053 Schwerin

phone +49 385 52190-301 fax +49 385 52190-333 e-mail info@hnp-mikrosysteme.de http://www.hnp-mikrosysteme.de

## Dimensions



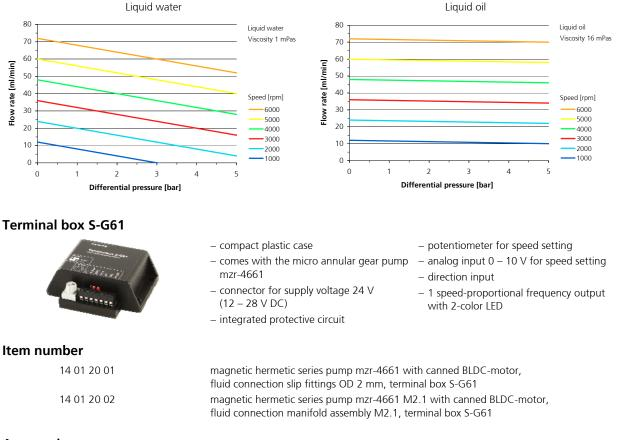
Configuration with slip fittings OD 2 mm



Configuration with manifold assembly M2.1

Subject to technical changes

#### **Flow charts**



## Accessories

Liquid supply accessories

tubes, filters etc.

Micro annular gear pumps (and housings) are protected by assigned patents: EP 1115979 B1, US 6,520,757 B1, EP 852674 B1, US 6,179,596 B1, EP 1354135, US 7,698,818 B2. Patents pending DE 10 2011 001 041.6, PCT/B2011/055108, EP 11 81 3388.3, US 13/884,088, CN 2011 8006 5051.7, HK 13 11 2934.9, DE 10 2011 051 486.4, PCT/EP2012/061514, EP 12 728264.8, US 9,404,492 B2, CN 2012 8003 8326.2. In the US, Europe and China additional patents are pending. mzr<sup>®</sup>, MoDoS<sup>®</sup>, μ-Clamp<sup>®</sup>, HNPM<sup>®</sup> are registered German trademarks of HNP Mikrosysteme GmbH.